


IQS269A OVERVIEW

8 Channel Capacitive Touch and Proximity Controller with Hall-effect and Inductive sensing

The IQS269A ProxFusion® IC is an 8-channel self/mutual-capacitive proximity and touch controller with best in class sensitivity, signal to noise ratio and power consumption. In addition, the device offers mixed sensing abilities such as Hall-effect and inductive sensing. Other features include automatic tuning and differential offset compensation for sense electrodes.


1. Main Features

- Highly flexible 8-channel ProxFusion® controller
- Each channel can be configured with connections to up to 8 external connections OR one internal option
- > 8 external sensor pad connections:
 - Self/Mutual-capacitive sensors
 - Self/Mutual-inductive sensors
 - Dedicated reference sensor mode for environmental / mechanically sensitive designs
- > Internal sensor option:
 - Hall sensor



QFN(3x3)-16 package

Representation only



WLCSP(1.65x1.65)-16 package

Representation only

- > Serial scanning (single ProxFusion® engine) up to 8 time-slots
- > Built-in basic functions:
 - Automatic tuning
 - Noise filtering
 - Differential measurements (reference channels)
 - Debounce & hysteresis
 - Dual direction trigger indication





- > Built-in user-interface options
 - Slider (up to 8 elements each) with co-ordinate output, flick/swipe/tap detection
 - Up to two sliders may be defined
 - Integrated measurement set for capacitance calculation
- Wide range of capacitance detection, wide electrode range of 0 to 200 pF
- Multiple custom signal level event triggers (e.g. proximity, deep proximity, touch, deep touch)
- Capacitive resolution: down to 0.02fF
 Automatic reference channel UI's for temperature and mechanical effects. Assign a reference channel to any single or group of sensing channels
- Options for reduced RF emissions for integration in RF sensitive environments (wide range of charge transfer frequency options)
- > I2C interface with IRQ (RDY) line
- > Event mode (including reduced interrupt options: blocking & hysteresis)
- Assign a touch flag state of any channel to a dedicated GPIO (default: active low, open drain)
- > Dedicated address selection pin
- > Special pre-programmed options:
 - Standalone operation on power-up (low-power single button touch)
 - Active high output (push-pull)
- > Timed long-press output (pulse after 5 second touch)
- > Supply voltage: 1.8V (-2%) to 3.6V
- **Package options:** QFN16 (3 x 3 x 0.8mm), WLCSP-16 (1.65 x 1.65 x 0.5mm)

2. Applications

- > SAR compliance in mobile devices
- > Wear detection
- Multi-slider & button designs
- Low power wake-up buttons / proximity
- Hall-effect dock detection

- > Door/window opening detection
- Window breakage detection
- Smart home systems
- > Room occupancy detection
- > Security alarm systems



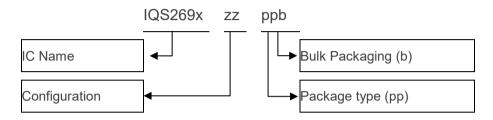


3. Description

The IQS269A is a low-power integrated sensor that features ProxFusion® technology for highend proximity and touch applications. The IQS269A provides a highly integrated capacitive-touch solution with flexibility, unique combination sensing and long-term stability. The solution is specifically aimed at providing an accurate output to ensure safety and performance in mobile electronics.

4. Ordering information

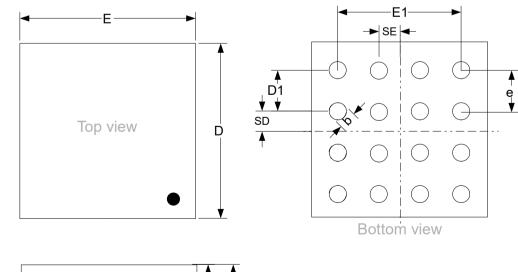
Please check stock availability with your local distributor.



IC NAME	IQS269A	=	IQS269A
CONFIGURATION	ZZ	= =	IC configuration (hexadecimal) Default: 00 TWS touch out: D0
PACKAGE TYPE	QN	=	QFN16 package
BULK PACKAGING	CS R	=	WLCSP-16 package Reel (3000pcs/reel) – MOQ = 3000pcs
		=	MOQ = 1 reel (orders shipped as full reels)

5. Package specification

5.1 Package outline description - WLCSP16



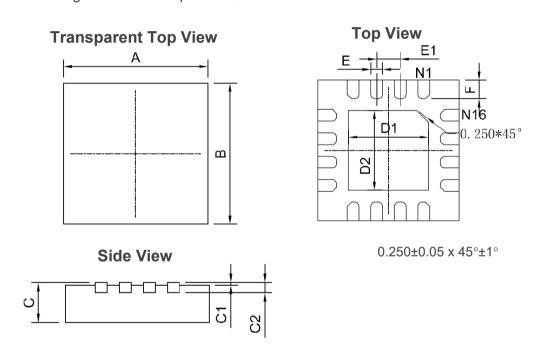




Dimension	[mm]	Dimension	[mm]
A	0.5±0.05	D1	0.4±0.025
A1	0.2±0.015	SD	0.2 BSC
A2	0.3±0.025	Е	1.65±0.05
b	0.25±0.025	E1	1.2
D	1.65±0.05	SE	0.2 BSC
		е	0.4 BSC

Figure 5.1.1: WLCSP (1.65x1.65)-16 Package

5.2 Package outline description – QFN16



Dimension	[mm]	Dimension	[mm]
A	3.0±0.1	D1	1.7±0.05
В	3.0±0.1	D2	1.7±0.05
C	0.75±0.05	E	0.25±0.05
C1	0.025±0.025	E1	0.5±0.05
C2	0.203+0.05	F	0.4+0.05

Figure 5.2.1: QFN(3x3)-16 Package





	USA	Asia	South Africa
Physical Address	6507 Jester Blvd Bldg 5, suite 510G Austin TX 78750 USA	Rm2125, Glittery City Shennan Rd Futian District Shenzhen, 518033 China	1 Bergsig Avenue Paarl 7646 South Africa
Postal Address	6507 Jester Blvd Bldg 5, suite 510G Austin TX 78750 USA	Rm2125, Glittery City Shennan Rd Futian District Shenzhen, 518033 China	PO Box 3534 Paarl 7620 South Africa
Tel	+1 512 538 1995	+86 755 8303 5294 ext 808	+27 21 863 0033
Fax	+1 512 672 8442	CAL GOO	+27 21 863 1512
Email	info@azoteq.com	info@azoteq.com	info@azoteq.com

Visit <u>www.azoteq.com</u>
for a list of distributors and worldwide representation.

The following patents relate to the device or usage of the device: US 6,249,089; US 6,952,084; US 6,984,900; US 7,084,526; US 7,084,531; US 8,395,395; US 8,531,120; US 8,659,306; US 8,823,273; US 9,209,803; US 9,360,510; US 9,496,793; US 9,709,614; EP 2,351,220; EP 2,559,164; EP 2,748,927; EP 2,846,465; HK 1,157,080; SA 2001/2151; SA 2006/05363; SA 2014/01541; SA 2015/023634; SA 2017/02224;

AirButton®, Azoteq®, Crystal Driver®, IQ Switch®, ProxSense®, ProxFusion®, LightSense™, SwipeSwitch™, and the logo are trademarks of Azoteq.

The information in this Datasheet is believed to be accurate at the time of publication. Azoteg uses reasonable effort to maintain the information up-to-date and accurate, but does not warrant the accuracy, completeness or reliability of the information contained herein. All content and information are provided on an "as is" basis only, without any representations or warranties, express or implied, of any kind, including representations about the suitability of these products or information for any purpose. Azoteq disclaims all warranties and conditions with regard to these products and information, including but not limited to all implied warranties and conditions of merchantability, fitness for a particular purpose, title and non-infringement of any third party intellectual property rights. Azoteq assumes no liability for any damages or injury arising from any use of the information or the product or caused by, without limitation, failure of performance, error, omission, interruption, defect, delay in operation or transmission, even if Azoteq has been advised of the possibility of such damages. The applications mentioned herein are used solely for the purpose of illustration and Azoteq makes no warranty or representation that such applications will be suitable without further modification, nor recommends the use of its products for application that may present a risk to human life due to malfunction or otherwise. Azoteq products are not authorized for use as critical components in life support devices or systems. No licenses to patents are granted, implicitly, express or implied, by estoppel or otherwise, under any intellectual property rights. In the event that any of the abovementioned limitations or exclusions does not apply, it is agreed that Azoteq's total liability for all losses, damages and causes of action (in contract, tort (including without limitation, negligence) or otherwise) will not exceed the amount already paid by the customer for the products. Azoteq reserves the right to alter its products, to make corrections, deletions, modifications, enhancements, improvements and other changes to the content and information, its products, programs and services at any time or to move or discontinue any contents, products, programs or services without prior notification. For the most up-to-date information and binding Terms and Conditions please refer to www.azoteq.com.